

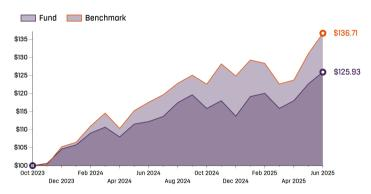
## Fund Information

Fund Objective	The fund aims to achieve capital growth over the long term with less volatility than global equity markets. The fund aims to achieve this objective by investing in diversified opportunities across various markets and industries around the world. A focus on earnings growth and consistent cash flow generation will see the fund earn superior long-term, risk adjusted returns.	
Fund Manager	Hollard Investment Managers (Pty) Ltd	
Class Launch Date	23 November 2023	
Total Fund Size	USD 14 788 038	
Fund Classification	UCITS	
Benchmark	MSCI World Index	
Income Distribution Dates	None (Accumulating class)	
Investment Horizon	Long term - 7 year rolling periods or longer	
Codes	ISIN: IE000USZ5S84	
Total Units	40,790	
Price Per Unit	\$125.93	
Risk Rating	Aggressive	

#### Performance

#### Value of \$100 invested at inception and all distributions reinvested

Investment performance is for illustrative purposes only and calculated by taking actual initial fees and ongoing fees into account for amount shown with income reinvested on reinvestment date.



Performance Period (%)	Fund	Benchmark
1 year	12.22	16.26
Since inception annualised (20 months)	14.83	20.64
Since inception cumulative (20 months)	25.93	36.71

## Statistics (Since Inception)

, , ,	Fullu	Delicilliuk
Monthly standard deviation annualised (%)	8.79	10.42
Positive months (%)	80.00	75.00
Maximum drawdown (%)	-4.95	-5.14
Outperformance annualised (%)	-5.80	
Months outperformed benchmark (%)	40.00	
Highest Annual Performance (%) *	17.23	27.83
Lowest Annual Performance (%) **	4.70	7.04

Highest or lowest consecutive 12-month returns since inception. This is a measure of how much the Fund and the benchmark returns have varied per rolling 12-month period

- Fund's highest 12-month return ending 30 November 2024
   Benchmark's highest 12-month return ending 30 November 2024
- \*\* Fund's lowest 12-month return ending 31 March 2025 Benchmark's lowest 12-month return ending 31 March 2025

## Investment Mandate

The fund's investment policy requires that:

- > Up to 15% of the Net Asset Value of the Fund may be invested in emerging markets
- Up to 10% of the Net Asset Value of the Fund may be invested, in > aggregate, in one or more open-ended collective investment schemes (including exchange traded funds)
- > Up to 10% of the Net Asset Value of the Fund will be held in the shares or securities of any one corporate issuer, measured at the time of purchase

## Investor Profile

This fund is suitable for those investors who:

- $\stackrel{\textstyle \cdot}{\phantom{}}$  Seek exposure to global listed equities to provide long-term capital growth
- Are comfortable with stock market fluctuation (i.e. short to medium term volatility)
- > Are prepared to take on the risk of capital loss
- Wish to use the Fund as an equity "building block" in a diversified multi-asset class portfolio

#### Fees & Expenses (%)

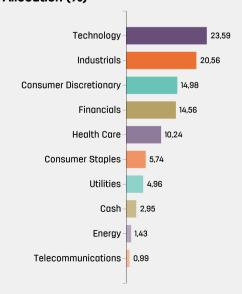
Total Investment Charge (incl. VAT period end 31 Mar 2025)	
Total Expense Ratio	1.27
Transaction Cost	N/A
Initial Management Fee (incl. VAT)	0.00
Annual Management Fee (incl. VAT)	
Performance Fees	N/A

The Total Investment Charge and related costs use the available history since inception and are annualized.

## Asset Allocation (%)



## Sector Allocation (%)



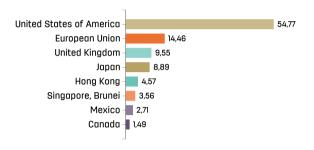
Source: Morningstar & Hollard Investments, Cidel AM



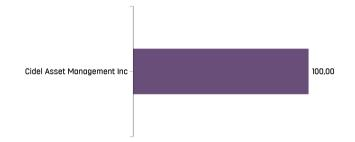
## Top Holdings (%)

Microsoft Corp	4.98
Nintendo Co Ltd	3.90
Abbott Laboratories	3.70
RELX plc	3.65
Jacobs Solutions Inc	3.49
United Overseas Bank Ltd	3.46
Willis Towers Watson PLC	3.44
Visa Inc	3.39
SAP SE (ADR)	3.11
AIA Group Limited	3.09
Other	63.79
Total	100.00

## Geographical Allocation (% of total equity)



## **Underlying Manager Allocation (%)**



## Fund Managers

#### Charles Lannon, CEA

#### Head of Equities, Lead Portfolio Manager

Charles manages Cidel's equity team and serves as lead portfolio manager on Cidel's Global Equity strategy and co-manager on Cidel's International Equity strategy, Cidel Equity Income and its various Balanced strategies. Before joining Cidel in 2004, he worked for a major accounting firm's corporate finance practice and a mutual fund firm. He has a BA and an MBA from the University of Toronto



## Contact Information

Investment Manager	Hollard Investment Managers (Pty) Ltd
Company Registration	1997/001696/07
Client Service	0860 202 202
Fax	011 351 3816
Email	customercare@hollardinvestments.co.za
Website	www.hollard.co.za/unit-trust-funds





# Statutory Disclaimer & Notes

Statutory Disclaimer & Notes

The Hollard Focused Global Equity Fund is a sub-fund of the Prescient Global Funds (CAV, an open-ended umbrella type investment company, with segregated liability between its sub-funds, and authorised by the Central Bank of Ireland as an undertaking for collective investment in transferable securities under the European Communities (UCITS) Regulation, 2011 as amended (the Regulations). It is managed by Prescient Fund Services (Ireland) Limited (Prescient') which is authorised by the Central Bank of Ireland, as a UCITS IV Management Company. The Prescient Global Funds (CAV full prospectus with the funds specific risk and the Fund's KIID are available free of charge from the Manager in English or by visiting www.prescientit.c. Collective Investments Sheme who was performance is not necessarily a guide to future performance. CISs are traded at the ruling price and can engage in scrip lending and borrowing. The collective investments Sheme may borrow up to 10% of the market value of the portfolio to bridge insufficient in coordance with its mandate. CIS prices are calculated on a net asset basis, which is the total value of all the assets in the portfolio including any income accruals and less any permissible deductions (brokerage, STT, VAT, auditor's fees, bank charges, trustee and custodian fees and the annual management fee) from the portfolio divided by the number of participatory interests (units) in issue. Forward pricing is used. The Fund's Total Expense Rotto (TRE) reflects the percentage of the average Net Asset Value (NAV) of the portfolio that was incurred as charges, levies and fees related to the management of the portfolio. A higher TER does not necessarily imply a poor return, nor does a low TER imply and incurred as costs relating to the buying and selling of the Fund's underlying assets. Transaction costs are a necessary cost in administering the Fund and impacts Fund returns. It should not be considered in isolation as returns may be impacted by many other factors ove The Hollard Focused Global Equity Fund is registered and approved under section 65 of CISCA. The fund has adhered to its policy objective and that there were no changes in the fund's composition

Notes: Risk Rating Definition: Aggressive/ High Risk: Generally, these portfolios hold more equity exposure than any other risk profiled portfolio therefore tend to carry higher volatility. Expected potential long-term returns could be higher than other risk profiles, in turn potential losses of capital could be higher.

Contact details:
Trustess: Northern Trust Fiduciary Services (Ireland) Limited
Sub-Delegated Manager Contact Details: Cidel Asset Management Inc: 60 Bloor St. West, 9th Floor, Toronto, Ontario, MAW 3B8 info@cidel.com
Sub-Delegated Manager Contact Details: Cidel Asset Management Inc: 60 Bloor St. West, 9th Floor, Toronto, Ontario, MAW 3B8 info@cidel.com
Management Company: Prescient Fund Services (Ireland) Limited, 35 Merrion Square East, Dublin 2, D02 KH30, Ireland Postal address: 33 Sir John Rogerson's Quay, Dublin 2, Ireland Telephone number: 00 353 1676 8959
Representative Office: Prescient Management Company (RF) (Pty) Ltd, Registration number: 2002/022560/07 Physical address: Prescient House, Westlake Business Park, Otto Close, Westlake, 7945 Postal address: PO Box 31142, Tokal, 7966.
Telephone number: 0800 111 893, E-mail address: info@prescient.co.za Website: www.prescient.co.za.